New Unit (7.1) - Professional Profile , Skill & Strength (user can not create 7.2)

- Photo [Not Mandatory] Voice [Not Mandatory]
- Full Name [Copy from profile & not editable]
- Profile Name (max 20 words)

(Example – MBA with 12+Years Experience in Program Management in Telecom Sector, Or, Fresher with BE (Electrical Engg.) from

Premier Institute with 2 Months Projects Experience

-All fields are mandatory. Fields Not Mandatory is mentioned

- unit, ID, Link , view details to be available

- Key words for search (Max 20 words) -
- -All buttons (invite & refer, edit, like, etc..) available as earlier in other unit Admin facility to upload document as available in earlier units, also to l
- Contact No .. [Copy from profile & editable] [option to show/ hide]
- Email ID .. [Copy from profile & editable]
- Academics Table

S. No. (Auto)		on Passi	ng Year	Institute	Board/ Universit			t, (Highest / ification)	Other	Commei Grade (mandate	Not		
1	BE (Mech.) 2008		KVK College	Haryana University		Highe	est Qualificati	on	Topper		Ad	d/Delete/ Edit Row
- T	- Total Experience . Select 0 to 70 Years 0 – 12 Months												
E	xperience	Table (No	it Manda	atory)									_
S. No. (Auto)	From [calender]	TO [calender]	Total Pe (auto Calo	lculate)	Industry (select from List)	Organis on Nar		Deptt.	Sele Curren Previo	t job /	Desi	nents or, g. (Not datory)	
1	Jan - 2003	Till Date	e.g 5.6 Yea	ars S	Software	Impuls ltd	e	Finance & Accounts	Current	t Job	Team		Add/Delete/ Edit Rov

- Why Should you Hire me / Cover Letter ? (Max 250 words)
- Experience details (max in 500 words)
- Attach Resume (any pdf or word document only]
- Present Address [Country, State, District, City, Place, Pin]
- hereby declare that the data provided above is true to the best of my knowledge.

Only for Verified Members My Page

Submit

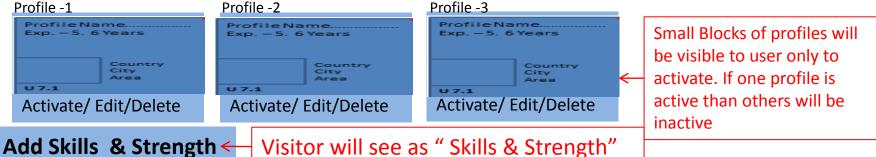
My Page

Add New Profile

If user click here, A new form with copy of base profile will be created to edit so that user can change data. But few things can not be edited or added. e.g – "Qualification & Name". But Qualification rows can be deleted.

You Can create & add 10 customized Profiles. You can activate only 1 profile. You can add your voice profile to impress your Recruiter , if Required .

You can edit all other fields in a new profile except "Name" & "Qualification". But You can delete rows from qualification table in a profile. Qualification table can be edited in Base Profile only.



You Can add 19 skills , Strength & Special abilities.

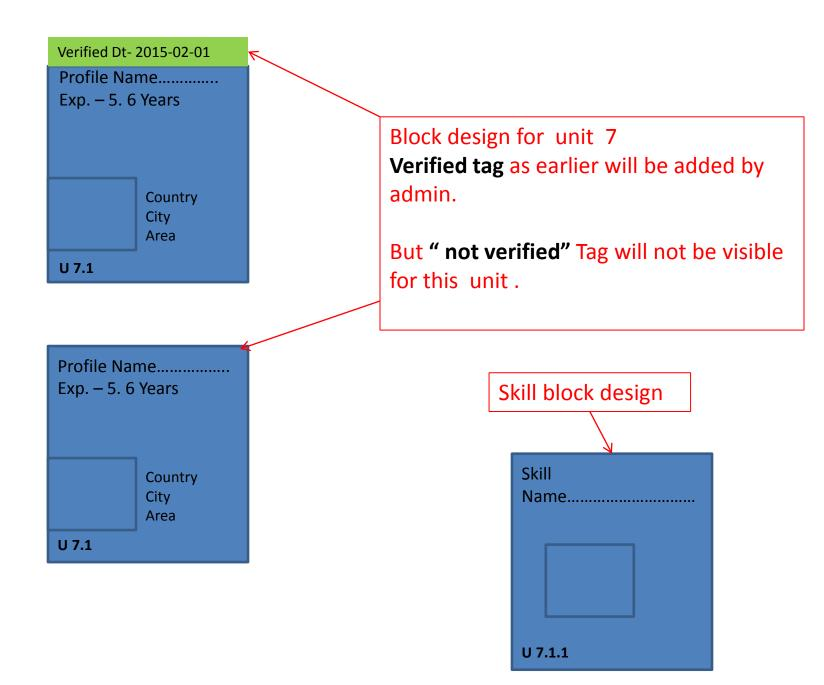
Sometimes recruiters scan profiles to know skills, interests, specialties, strengths etc. Your strongest, most desirable targeted skills list will be more effective than one that's long and overwhelming. Keep in mind you develop skills in everything from work experience to education and training, hobbies, extracurricular activities, volunteer work and even self-study. This can help boost your resume and make more attractive to potential employers or self employment / part time work.

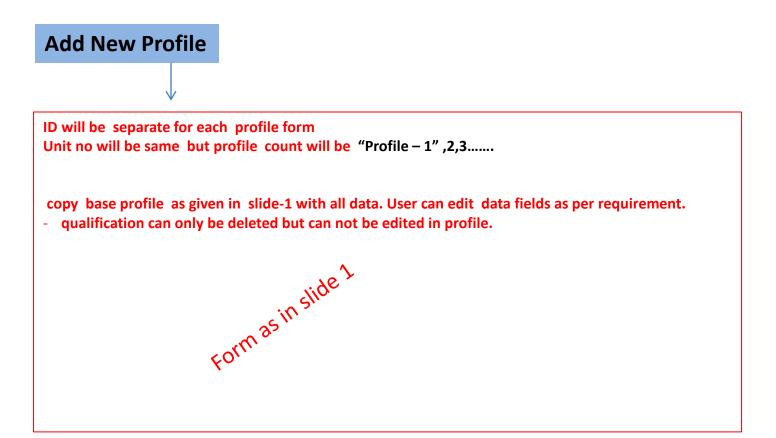
Page View

Skill	Skill	Skill
blocks	blocks	blocks

As done earlier in product page

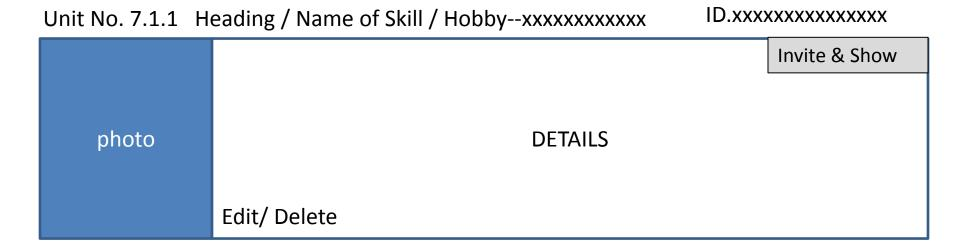
Block

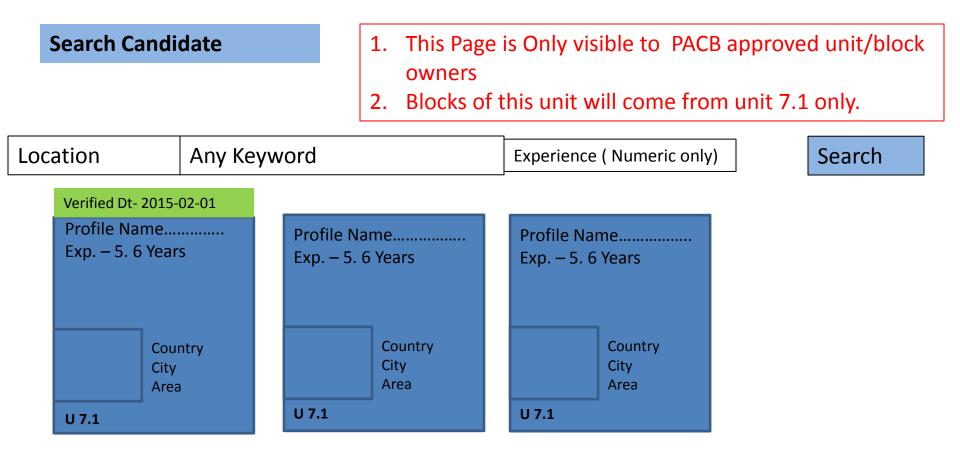


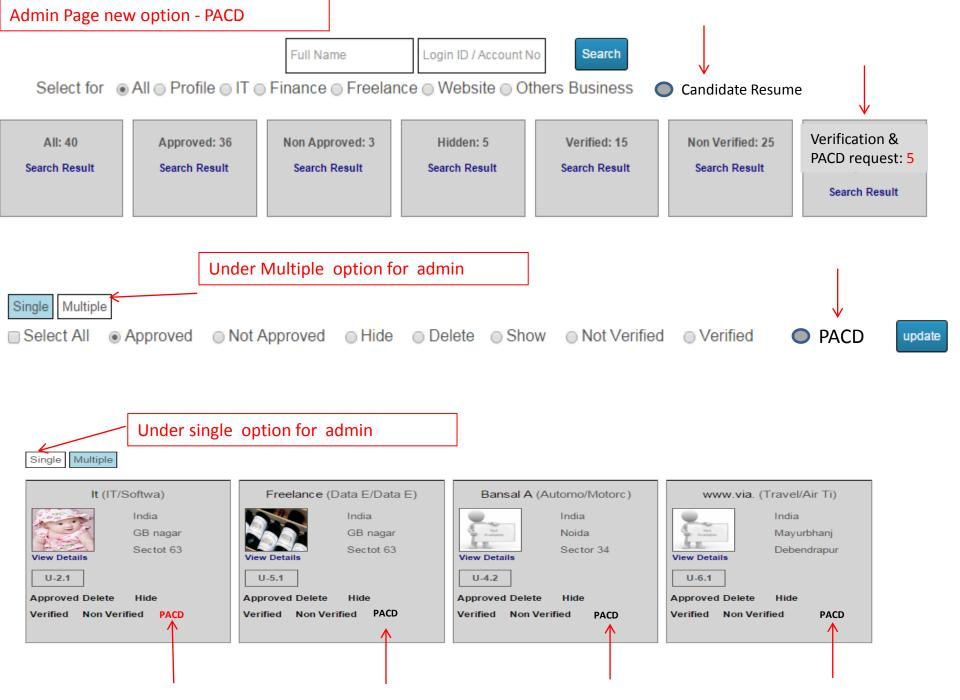


Add Skills & Strength

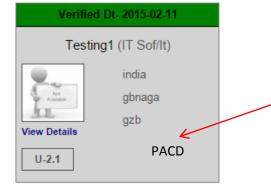
Photo – 3Photo Name / Heading of Skill / Hobby/ Special Ability – Details (Max. in 250 Words)







New Admin Right to block, PACD approved by Admin



New Admin right to be created for permission to access candidate Database i.e " PACD"

A unit member having PACD access right will be able to view Search candidate page only.

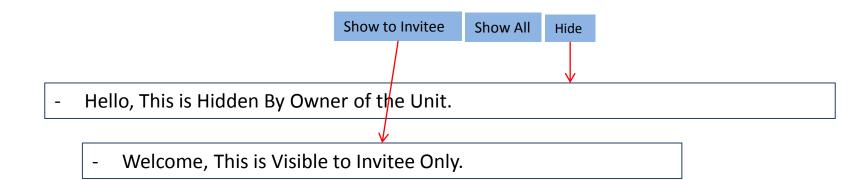
Other users will not be able to access this search page.

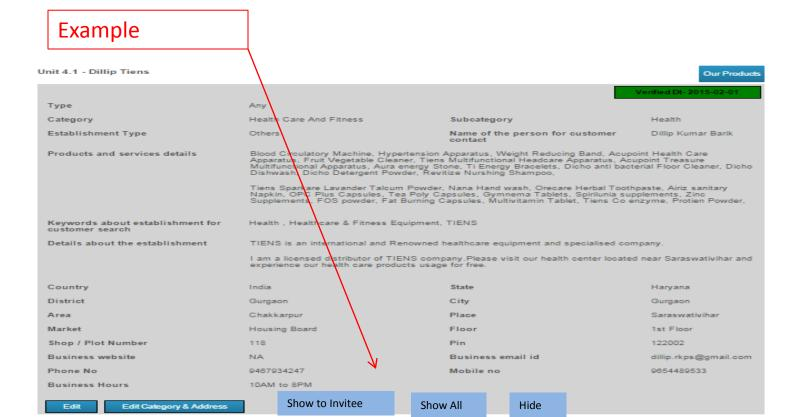
Enhancement to Market Link page				
Market Link	Add New field to market link as below to select . Same will be reflected in admin page in request table . For different request :- verification or PACD			
Fill Data to Request for Verification Tag				
Type Registered Establishment Name / Profile to be verified*	Purpose of Request (Select from List) Verification Permission to access Candidate Database (PACD)			
Jnit Number *	Enter Bank Deposit proof (Transaction no / deposit No. etc) *			
Remark (if any)				
Submit				

Joined by the reference of:- Aiussa [Account No - 100000001A210814]								
	LO	(Self)	L1 (First	Level Ref.)	L2 (2nd Level Ref.)			
Туре	Approved	Verified	Approved	Verified	Approved	Verified		
Profile	0	0 New unit	added to table a	lso. Professional Pr	ofile	0		
IT	0	0	ill open , if clicked	0	0	0		
Finance	0	0	0	0	0	0		
Others	1	¹ But view	details of candida	ates will not open . i	if visitor is not PACD	0		
Freelance	0	/ approved	0	0	0	0		
Website	0		0	0	0	0		
Prof. Profile	1	1	1	1	1	1		

<u>Candidate Details</u> <u>Link:-xxxxxxxxxxxxxxxxxxxxxxx</u>	Invite & Apply My Page
ID:.xxxxxxxxxxxx Unit 7.1 – Profile Name	
	Verified Dt- 2014-11-13

Add below buttons to all units. (1 - 7) Message to be shown as below. For owner of the unit only. Already this type of buttons has been added to products.

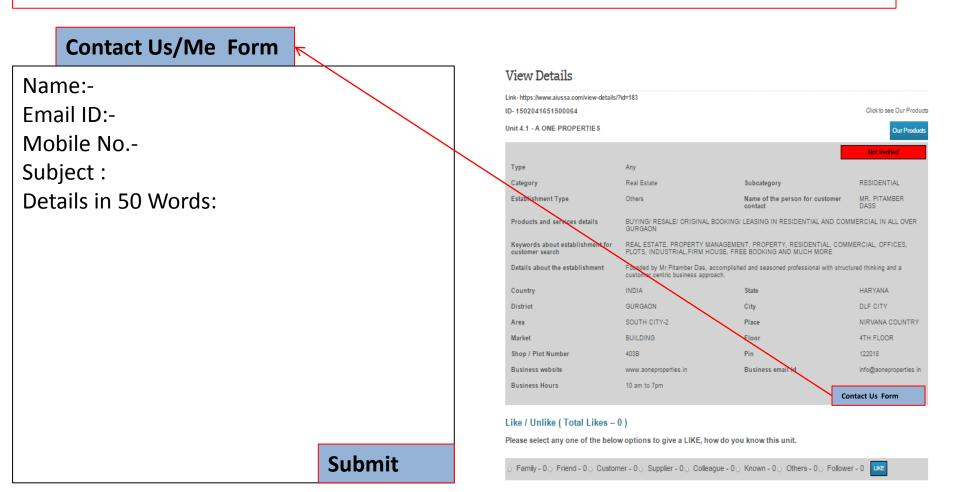




Add contact us form to Every unit (2-7). In View Details form, add a new button "Contact US Form "(for unit 2-6) & "Contact Me Form" (for unit 7).

Which will open a new form as below .

Once submitted by user, an email with below subject as specified will go to unit owner, on his email.



Issues - 1 Freelance Form

Enter only Numeric values	
Business Contact Hours *	
8AM to 8PM	
Address	
~	K
O Country: India	State: Haryana
District: GURGAON	City / Town: Gurgaon
Area: DLF - II	Pin: 122002
0	
Country: India	State: Haryana
District: GURGAON	City / Town: GURGAON
Area: Kendriya Vihar	Place: Molasari Marg
Market: DX-170	Floor: 1st Floor

Currently, Complete address of units coming in form of freelance .

But expected is as below:-

Select any of below Address for this Freelance Unit / Establishment .

Address of	Address of	Address of	Address of	
Unit-1 (xxxxe.g User Name)	Unit-2.1 (xxxxe.g Unit Name)	Unit-4.1 (xxxxe.g Unit Name)	Unit-4.2 (xxxxe.g Unit Name)	
Address of	Address of	Address of	Address of	
Unit-6.1 (xxxxe.g Unit Name)	Unit-8.1 (xxxxe.g Unit Name)	Unit-8.2 (xxxxe.g Unit Name)	Unit-8.3 (xxxxe.g Unit Name)	